

## ALL CAP CONVERTIBLES FUND

November 2019

#### INVESTMENT OBJECTIVES AND POLICY

The fund is a bond fund that intends to achieve constant returns. It invests predominantly (minimum 51% of fund volume) in convertible bonds of issuers with different market capitalisation who are based in Europe or have their main focus of activity in Europe and in bonds with exchangeability into European shares. Derivatives are used as part of the investment strategy and must not exceed 100% of fund volume. For details about risks and opportunities please refer to the fund prospectus. The average quality of the fund holdings or in case there is no rating, of the issuers, has to be investment grade (Standard & Poor's BBB-, Moody's Baa3, Fitch BBB- or comparably ratings of other rating suppliers/rating valuation). The average rating of the fund holdings is determined on the basis of ratings by Standard & Poor, Moody's, Fitch, comparable ratings of other rating suppliers and ratings by Raiffeisen RESEARCH GmbH.

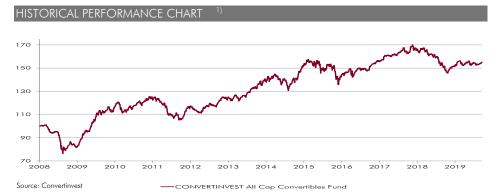
Risk and retu	ırn profile:					
Lower Risk					Higher Risk	
typically lower return opportunities			typically higher return opportunities			
1	2	3	4	5	6	7
Investment horizon: 10 years						

CURRENT FUND DATA	
NAV as of 29.11.2019:	108.40 (A)
	148.05 (T)
	155.07 (VT)
Total Net Asset All Share Classes as of 29.11.2019:	165 460 303.85
Number of holdings:	57
Maximum issue charge:	up to 3.5 %
Distribution as of 31.05.2019 (per share):	EUR 2,16 (D)*
	EUR 0.00 KESt. (C)
* only for KEStliable investors:	EUR 0.00 (FC)

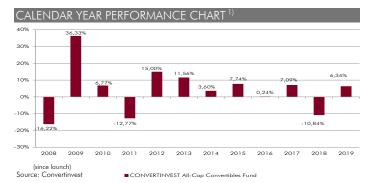
this distribution includes EUR 0.32 Austrian KESt

GENERAL FUND DATA	
Fund manager since launch:	CONVERTINVEST Financial Services GmbH
Residence:	Brunn am Gebirge, Austria
Investment company:	Raiffeisen Kapitalanlage GmbH
Residence:	Mooslackengasse 12, Vienna, Austria
Depository bank:	Raiffeisen Bank International AG
Fund authorisation:	Austria, Germany, Italy
Currency of the fund:	Euro
Fiscal year:	01 March - 28/29 February
Date of fund launch, Registration:	17 March 2008 (D), 03 June 2008 (C)

D-Class ISIN / WKN:	AT0000A08Y62 / A0NFRL
C-Class ISIN / WKN:	AT0000A09008 / A0NGQB
FC-Class ISIN / WKN:	AT0000A09016 / A0NGRK
Bloomberg symbol:	CSPCECC AV (D) / CSPCACT AV (C)
	CSPCACV AV (FC)
Admin. and Management fee:	0.69 % as of 20.02.2017
Performance fee (variable):	up to 10 % p.a. of capital appreciation
	(High Water Mark)
Total Expense Ratio:	up to 1.15%



1) Past performance is not a reliable indicator of a fund's future performance and it is not possible to draw conclusions from past performance with respect to the future development of the fund. The analyses and conclusions are general in nature and do not take into account institutional investors' specific needs in terms of yield, tax or risk tolerance. Securities services are generally associated with additional costs, which can have a negative impact on performance. The data are net of fess. The numbers given do not take into consideration the one-off marketing fee of up to 3,5% and individual costs, such as fees, commission and other third-party payments which, if taken into consideration, would have a negative impact on performance. The disclaimer and the legal notice at the end of this document (page 3 of 3) are valid for this page too.



PERFORMANCE 1)	
Performance (net of fees) by the end of the month:	
1 Month:	1.25%
YTD:	6.34%
6 Months:	1.91%
1 Year:	2.38%
3 Years p.a.:	1.53%
5 Years p.a.:	2.07%
Since inception (launch 17.03.2008):	55.07%
Since inception annualized (launch 17.03.2008):	3.82%

Page 1 of 3

CONTACT: CONVERTINVEST Financial Services GmbH A-2345 Brunn am Gebirge, Liebermannstraße F03/401, FN 214338d LG Wr. Neustadt Tel.: +43 2252 25 99 79-0, Fax: -29, e-mail: office@convertinvest.com, www.convertinvest.com



### ALL CAP CONVERTIBLES FUND

November 2019

#### OPPORTUNITIES & RISKS CONSIDERATIONS

Opportunities: The conversion right offers participation in the increase of share prices. The bond part offers protection in weak equity markets. The addition of convertible bonds of midsize companies allows participation in the development of this dynamic market segment. The asymmetric nature of convertible bonds claims to achieve a superior risk-return relationship in comparison to a combination of bonds and stocks. Risks: Risks that are not included in the risk classification but are of importance for the fund: Credit risk: the fund invests part of its capital (directly or through derivates) in bonds and/or money market instruments. It is possible that the issuers of these securities become insolvent or suffer downgrades in their credit rating. Hence these bonds and/or money market instruments (or credit derivatives) might lose some or all of their value. Liquidity risk: there is a risk that a position cannot be liquidated in time at an appropriate price. This risk can also result in the suspension of share redemption. Default risk: The fund closes contracts with different contract parties. There is the risk that a contract party e.g. in the case of insolvency cannot honour the claims of the fund. Operational risk, custody risk: Due to the failure of internal processes / systems or due to external events (e.g. natural desasters) losses are possible. There is the risk of loss of the assets of the fund due to insolvency, non-diligence or illegal conduct of the custodian or an under-custodian. Risk by using derivatives: Derivatives are permitted to be used not only for protective purposes but also actively in the investment process whereby the risk of price swings in the price of the fund increases. For details about the risks please refer to the fund prospectus.

KEY FIGURES	/PORTFOLIO CHARA	CTERISTICS 1)	
Volatility 3 Years	::		6.21%
Sharpe Ratio 3	ears:		0.35
Volatility 5 Years	::		7.04%
Sharpe Ratio 5	ears:		0.37
Equity sensitivity	(%-Delta) Convertible bond	ls before future*:	39.25%
Equity sensitivity	(%-Delta) Convertible bond	ls after future*:	39.25%
Positive months :	since launch*:		56.74%
Duration*:			2.29
Average maturity	y*:		4.05
Current yield*:			0.73%
RATINGS (in <sup>c</sup>	% of Fund Value) *		
AAA	0.0%	BBB	42.73%
AA	2.22%	BB	11.64%
A	30.13%	В	6.97%
		CCC	0.00%
Cash/Sonst.	0.46%	NR	5.85%
ASSET ALLOC	CATION (in % of Fund '	Value)	
Convertible bon	ds:		99.54%
Synthetic convert	tible bonds:		0,00 %
Bonds:			0,00 %
Derivatives:			0,00 %
Cash:			0.46%

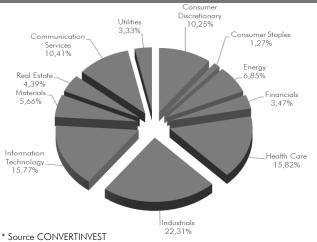
TOP HOL	DINGS (in % of Fund Value)		
0.000	Safran SA CV	2023	4.60%
0.000	Airbus SE CV	2021	4.38%
0.000	JP Morgan Chase Bank CV	2022	4.02%
0.250	STMICROELECTRONICS CV	2024	3.58%
1.500	Cellnex Telecom SA CV	2026	3.30%
0.238	Symrise AG CV	2024	3.18%
1.125	Fresenius Medical Care CV	2020	3.04%
0.000	SEB S.A. CV	2021	2.89%
1.000	BP Capital Markets PLC CV	2023	2.82%
0.000	Iberdrola International B.V. CV	2022	2.76%

1) Past performance is not a reliable indicator of a fund's future performance and it is not possible to draw conclusions from past performance to the future development of the fund. The disclaimer and the legal notice at the end of this document (page 3 of 3) are valid for this page

ASSET ALLOCATION (in % of Fund Value)				
Currencies	(after hedging):	Countries:		
EUR	99.42%	France	33.62%	
GBP	-0.04%	Germany	17.37%	
SEK	-0.05%	Switzerland	10.40%	
USD	0.82%	US	9.17%	
CHF	0.01%	Other	29.44%	

### SECTORAL ALLOCATION OF CB-DELTAS \*

Other assets:



Page 2 of 3

CONTACT: CONVERTINVEST Financial Services GmbH A-2345 Brunn am Gebirge, Liebermannstraße F03/401, FN 214338d LG Wr. Neustadt Tel.: +43 2252 25 99 79-0, Fax: -29, e-mail: office@convertinvest.com, www.convertinvest.com

0.00 %



# ALL CAP CONVERTIBLES FUND November 2019

#### § LEGAL INFORMATION AND DISCLAIMER §

This is a marketing communication. Except where otherwise specified e.g. by "\*)", the source of data are Raiffeisen Kapitalanlage GmbH and Raiffeisen Bank International AG. The fund prospectus and the Key Investor Information Document (and all modifications) were released according to InvFG 2011 in effective version in the "Amtsblatt zur Wiener Zeitung" and are freely available at the domicile of the fund administrator Raiffeisen Kapitalanlage GmbH and at the domicile of the depository Raiffeisen Bank International AG and as a pdf-file on the website of the fund administrator (www.rcm.at). The date of the last publication and further information can be obtained on the website of the fund administrator (www.rcm.at). This document serves as additional information for investors and is based on the knowledge of the persons who were in charge of the publication at editorial deadline. The analyses and conclusions are general in nature and do not take into account institutional investors' specific needs in terms of yield, tax or risk tolerance. Past performance is not a reliable indicator of a fund's future performance and it is not possible to draw conclusions from past performance with respect to the future development of the fund. The performance calculation is based on data by the fund administrator, the ÖKB-method is applied. The calculations do not take into consideration the one-off marketing fee, fees, commissions and other third-party payments. All data and information have been compiled and checked with the utmost care on the basis of the very latest data available on the reporting date. No liability or warranty can be assumed for the accuracy and completeness of this information.