

ALL CAP CONVERTIBLES FUND (S) March 2020

INVESTMENT OBJECTIVES AND POLICY

Investment horizon: 10 years

The fund is a bond fund that intends to achieve constant returns. It invests predominantly (minimum 51% of fund volume) in convertible bonds of issuers with different market capitalisation who are based in Europe or have their main focus of activity in Europe and in bonds with exchangeability into European shares. Derivatives are used as part of the investment strategy and must not exceed 100% of fund volume. For details about risks and opportunities please refer to the fund prospectus. The average quality of the fund holdings or in case there is no rating, of the issuers, has to be investment grade (Standard & Poor's BBB-, Moody's Baa3, Fitch BBB- or comparably ratings of other rating suppliers/rating valuation). The average rating of the fund holdings is determined on the basis of ratings by Standard & Poor, Moody's, Fitch, comparable ratings of other rating suppliers and ratings by Raiffeisen RESEARCH GmbH.

Risk and return profile: Lower Risk typically lower return opportunities				Higher Risk — ► typically higher return opportunities			
ŀ		2	2	4	-	6	7
		~	3			.0	/

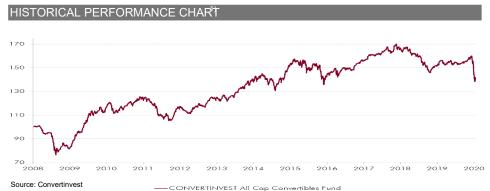
CURRENT FUND DATA	
NAV as of 31.03.2020:	98.17 (A)
	134.08 (T)
	140.44 (VT)
Total Net Asset All Share Classes as of 31.03.2020	142, 063 340.27
Number of holdings:	54
Maximum issue charge:	up to 3.5 %
Distribution as of 31.05.2019 (per share):	EUR 2,16 (D)*
	EUR 0.00 KESt. (C)
* only for KEStliable investors:	EUR 0.00 (FC)

this distribution includes EUR 0.32 Austrian KESt

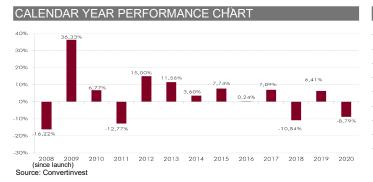
GENERAL FUND DATA	
Fund manager since launch:	CONVERTINVEST Financial Services Gmb
Residence:	Brunn am Gebirge, Austria
Investment company:	Raiffeisen Kapitalanlage GmbH
Residence:	Mooslackengasse 12, Vienna, Austria
Depository bank:	Raiffeisen Bank International AG
Fund authorisation:	Austria, Germany, Italy
Currency of the fund:	Euro
Fiscal year:	01 March - 28/29 February

Date of fund launch, Registratior 17 March 2008 (D), 03 June 2008 (C)

D-Class ISIN / WKN:	AT0000A08Y62 / A0NFRL
C-Class ISIN / WKN:	AT0000A09008 / A0NGQB
FC-Class ISIN / WKN:	AT0000A09016 / A0NGRK
Bloomberg symbol:	CSPCECC AV (D) / CSPCACT AV (C)
	CSPCACV AV (FC)
Admin. and Management fee:	0.69 % as of 20.02.2017
Performance fee (variable):	up to 10 % p.a. of capital appreciation (High Water Mark)
Total Expense Ratio:	up to 1.15%



1) Past performance is not a reliable indicator of a fund's future performance and it is not possible to draw conclusions from past performance with respect to the future development of the fund. The analyses and conclusions are general in nature and do not take into account institutional investors' specific needs in terms of yield, tax or risk tolerance. Securities services are generally associated with additional costs, which can have a negative impact on performance. The data are net of fess. The numbers given do not take into consideration the one-off marketing fee of up to 3,5% and individual costs, such as fees, commission and other third-party payments which, if taken into consideration, would have a negative impact on performance. The disclaimer and the legal notice at the end of this document (page 3 of 3) are valid for this page too.



PERFORMANC[1)	
Performance (net of fees) by the end of the month:	
1 Month:	-9.31%
YTD:	-9.49%
6 Months:	-8.79%
1 Year:	-7.73%
3 Years p.a.:	-3.59%
5 Years p.a.:	-1.77%
Since inception (launch 17.03.2008):	40.44%
Since inception annualized (launch 17.03.2008):	2.86%

Page 1 of 3

CONTACT: CONVERTINVEST Financial Services GmbH A-2345 Brunn am Gebirge, Liebermannstraße F03/401, FN 214338d LG Wr. Neustadt Tel.: +43 2252 25 99 79-0, Fax: -29, e-mail: office@convertinvest.com, www.convertinvest.com



ALL CAP CONVERTIBLES FUND

March 2020

OPPORTUNITIES & RISKS CONSIDERATIONS

Opportunities: The conversion right offers participation in the increase of share prices. The bond part offers protection in weak equity markets. The addition of convertible bonds of midsize companies allows participation in the development of this dynamic market segment. The asymmetric nature of convertible bonds claims to achieve a superior risk-return relationship in comparison to a combination of bonds and stocks. Risks that are not included in the risk classification but are of importance for the fund: Credit risk: the fund invests part of its capital (directly or through derivates) in bonds and/or money market instruments. It is possible that the issuers of these securities become insolvent or suffer downgrades in their credit rating. Hence these bonds and/or money market instruments (or credit derivatives) might lose some or all of their value. Liquidity risk: there is a risk that a position cannot be liquidated in time at an appropriate price. This risk can also result in the suspension of share redemption. Default risk: The fund closes contracts with different contract parties. There is the risk that a contract party e.g. in the case of insolvency cannot honour the claims of the fund. Operational risk, custody risk: Due to the failure of internal processes / systems or due to external events (e.g. natural desasters) losses are possible. There is the risk of loss of the assets of the fund due to insolvency, non-diligence or illegal conduct of the custodian or an under-custodian. Risk by using derivatives: Derivatives are permitted to be used not only for protective purposes but also actively in the investment process whereby the risk of price swings in the price of the fund increases. For details about the risks please refer to the fund prospectus.

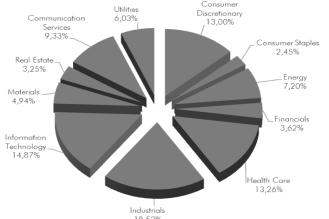
KEY FIGURE	ES/PORTFOLIO CH	ARACTERISTICS 1)	
Volatility 3 Year	8.26%		
Sharpe Ratio 3	-0.36		
Volatility 5 Year	'S:		8.32%
Sharpe Ratio 5	Years:		-0.15
Equity sensitivit	ty (%-Delta) Convertible	bonds before future*:	27.40%
Equity sensitivit	ty (%-Delta) Convertible	bonds after future*:	23.57%
Positive months	s since launch*:		56.55%
Duration*:			2.70
Average maturi	ty*:		4.36
Current yield*:	0.89%		
RATINGS (in	% of Fund Value) *		
AAA	0.0%	BBB	41.61%
AA	2.99%	BB	9.19%
A	27.78%	В	12.57%
		CCC	0.00%
Cash/Sonst.	3.54%	NR	2.32%
ASSET ALLO	OCATION (in % of Fi	und Value)	
Convertible bor	96.46%		
Synthetic conve	0,00 %		
Bonds:			0,00 %
Derivatives:			0,00 %
Cash:			3.54%
Other assets:			0,00 %

TOP HOLDINGS (in % of Fund Value)				
0.000	Airbus SE CV	2021	4.52%	
0.000	JP Morgan Chase Bank CV	2022	4.06%	
1.500	Cellnex Telecom SA CV	2026	3.88%	
0.238	Symrise AG CV	2024	3.70%	
1.000	BP Capital Markets CV	2023	3.47%	
0.000	Ubisoft Entertainment SA CV	2024	3.17%	
0.050	Adidas AG CV	2023	2.99%	
0.250	STMICROELECTRONICS CV	2024	2.82%	
0.375	Vinci SA CV	2022	2.69%	
4.500	Shop Apotheke Europe NV CV	2023	2.49%	

1) Past performance is not a reliable indicator of a fund's future performance and it is not possible to draw conclusions from past performance to the future development of the fund. The disclaimer and the legal notice at the end of this document (page 3 of 3) are valid for this page too.

ASSET ALLOCATION (in % of Fund Value)				
Currencie	s (after hedging):	Countries:		
EUR	100.23%	France	32.69%	
GBP	0.08%	Germany	15.27%	
SEK	-0.05%	US	8.55%	
USD	-0.02%	Switzerland	7.87%	
CHF	-0.24%	Other	35.62%	





* Source CONVERTINVEST Page 2 of 3

CONTACT: CONVERTINVEST Financial Services GmbH A-2345 Brunn am Gebirge, Liebermannstraße F03/401, FN 214338d LG Wr. Neustadt Tel.: +43 2252 25 99 79-0, Fax: -29, e-mail: office@convertinvest.com, www.convertinvest.com



ALL CAP CONVERTIBLES FUND March 2020

§ LEGAL INFORMATION AND DISCLAIMER §

This is a marketing communication. Except where otherwise specified e.g. by "*")", the source of data are Raiffeisen Kapitalanlage GmbH and Raiffeisen Bank International AG. The fund prospectus and the Key Investor Information Document (and all modifications) were released according to InvFG 2011 in effective version in the "Amtsblatt zur Wiener Zeitung" and are freely available at the domicile of the fund administrator Raiffeisen Kapitalanlage GmbH and at the domicile of the depository Raiffeisen Bank International AG and as a pdf-file on the website of the fund administrator (www.rcm.at). The date of the last publication and further information can be obtained on the website of the fund administrator (www.rcm.at). This document serves as additional information for investors and is based on the knowledge of the persons who were in charge of the publication at editorial deadline. The analyses and conclusions are general in nature and do not take into account institutional investors' specific needs in terms of yield, tax or risk tolerance. Past performance is not a reliable indicator of a fund's future performance and it is not possible to draw conclusions from past performance with respect to the future development of the fund. The performance calculation is based on data by the fund administrator, the ÖKB-method is applied. The calculations do not take into consideration the one-off marketing fee, fees, commissions and other third-party payments. All data and information have been compiled and checked with the utmost care on the basis of the very latest data available on the reporting date. No liability or warranty can be assumed for the accuracy and completeness of this information.